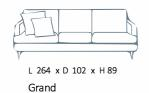
DRIFTER MODULAR //



FEATURES	Environmentally friendly FSC certified solid timber frame No sag steel suspension Legs removable for ease of delivery								
SEAT CUSHION	Molmic Feather	Comfort Wrap Comfort Support	BACK CUSHION SCATTER		Molmic Feather Blend Feather - plain				
UPHOLSTERY	Fabric fully upholstered		FEET		Turned timber legs				
SIDE VIEW (CM)									
	Seat Height	Seat Depth	Back Height	Arm Height	Leg Height	Scatter Size			

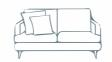
	Seat Height	Seat Depth	Back Height	Arm Height	Leg Height	Scatter Size	
	44	60	73	66	15	55 x 55 cm	
						45 x 45 cm	

DIMENSIONS (CM)



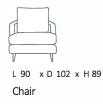


L 215 x D 102 x H 89 4 Seater



L 185 x D 102 x H 89 3 Seater



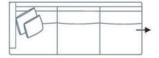




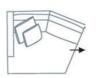
Ottoman Rectangle



DRIFTER MODULAR //



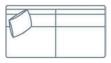
L 252 x D 102 x H 89 Grand 1 arm (LF/RF)



L 150 x D 143 x H 89 Angle Chaise (LF/RF)



L 102 x D 102 x H 89 Corner (LF/RF)



L 190 x D 102 x H 89

4 Seater Bench

MODULAR EXAMPLES

L 203 x D 102 x H 89

L 93 x D 160 x H 89

Chaise (LF/RF)

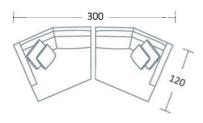
4 Seater 1 Arm (LF/RF)



L 160 x D 102 x H 89 **3 Seater Bench**

L 130 x D 102 x H 89 **2 Seater Bench**

COMBINATION 1 Grand 1 arm (LF/RF) Chaise (LF/RF)

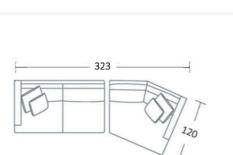


COMBINATION 3 Angle Chaise (LF/RF) Angle Chaise (LF/RF)



L 173 x D 102 x H 89 3 Seater 1 Arm (LF/RF)

L 143 x D 102 x H 89 2 Seater 1 Arm (LF/RF)



COMBINATION 2 3 Seater 1 Arm (LF/RF) Angle Chaise (LF/RF)

